

UNIVERSITY OF HAWAI'I AT MĀNOA COLLEGE OF EDUCATION 1776 UNIVERSITY AVENUE EVERLY HALL, ROOM 128 820

NONPROFIT ORGANIZATION U.S. POSTAGE PAID CLAREMONT, CA PERMIT NO. 100

'21 '22

A sense of purpose, a sense of place: Preparing knowledgeable, effective, and caring educators to contribute to a just, diverse, and democratic society



By the numbers

College of Education 2022

| Students Enrolled | 1,934 | \sim |
|--|---------------|----------|
| Eligible Teachers Produced | 245 | 6 |
| Doctoral Students | 297 | X |
| Degrees & Certificates Awarded | 253 | |
| Students Pursuing Teacher Licensure | 443 | Ŷ |
| Ethnicity Groups Represented by Students | 21 | (|
| Scholarships Awarded (266 Recipients) | \$412,329 | |
| Donations (1,061 Donors) | \$2,276,857 | |
| Contracts and Grants Awarded | \$29,335,010 | Ø |
| Value of COE Endowment Portfolio | \$ 16,849,148 | |

The vision of the College of Education is to work as a community of educators who provide innovative research, teaching, and leadership in an effort to further the field of education and prepare professionals to contribute to a just, diverse, and democratic society. Our vision guides the direction and work of the college in and beyond Hawai'i and is informed by a sense of purpose and a sense of place. The college recognizes its responsibility to enhance the well-being of the Native Hawaiian people, and others across the Pacific Basin, through education.

College of Education Annual Productivity Data Report

The College of Education (COE) Annual Productivity Data Report serves as an important resource. Data provide insight into trends and form a foundation for future planning.

| Student Data | 2016-2022 | |
|---|-------------------|---|
| Enrollment by Gender and Ethnicity | | |
| Enrollment and Undergraduate Degrees, | | |
| Graduate Degrees, & Certificates Awarded | | |
| Teacher Candidates Recommended for Initial Licensure Students Pursuing Teacher Licensure | | |
| Master's Students | | |
| Doctoral Students | | |
| | | |
| Faculty and Staff Data | 2020-2022 | |
| Faculty and Staff by Funds | | |
| Faculty Diversity | 6 | |
| Promotion & Tenure, Retirees, and New Leadership | 6 | |
| Department and Program Data | 2022 | |
| Programs for Initial Teacher Licensure | 7 | |
| Non-Licensure and Advanced Programs | | |
| | | |
| Fundraising Summary | 2016–2022 | |
| Donation Tree | 9 | |
| Donation Sources | | |
| Distribution of Donations | | |
| Earned Endowment Income Scholarship Dollars Awarded | | |
| Scholarship Donars Awarded | 10 | |
| Fiscal Data | 2021–2022 | |
| Grants and Contracts | 10 | |
| Partner Schools | 2022 | |
| Partner School Mentors | | |
| Partner Schools | | |
| | | |
| | • • • • • • • • • | |
| | | |
| | 1-22 | |
| | | |
| | Report | • |
| | | |
| | | |
| | Yu Yu | |
| | | _ |
| | 1 | |
| | | |
| | | |
| | | |

1991 193

Student Data

2

Student Gender



Female Students '21| 1,382 **'22**| 1,329



21 1,991 22 1,934

Student Ethnicity

TOTAL ENROLLMENT

'**21** | 1,991 '**22** | 1,934



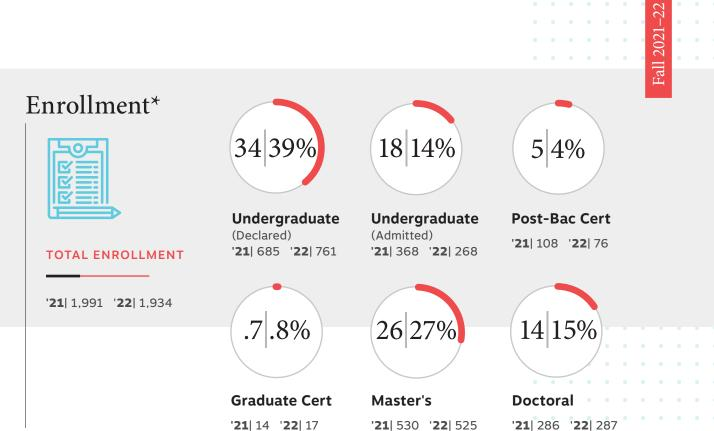
Male Students '21| 565 **'22**| 569



Not Reported '21| 44 **'22**| 36



| | STUDENTS ENROLLED |
|------------------------------|---|
| ETHNICITY | '21 '22 |
| African American or Black – | |
| Amer Indian or Alaskan Nativ | e 🖣 10 📕 13 📕 |
| Asian Indian | ■ 1 ■ -) |
| Caucasian or White | 429 4 50 |
| Chinese | 62 ■ 70 ■ |
| Filipino | 187 182 |
| Guamanian or Chamorro — | |
| Hispanic | 40 41 |
| Japanese | 148 150 |
| Korean | 41 35 |
| Laotian | 1 = 1 • |
| Micronesian (not GC) | 23 37 |
| Mixed Asian | ■ 182 ■ 177 ■ 177 ■ 182 ■ 177 ■ 182 ■ 177 ■ 182 ■ 177 ■ 182 ■ 177 ■ 182 ■ |
| Mixed Pacific Islander | |
| Mixed Race (2 or more) | ■ 297 ■ 271 |
| Native Hawaiian or Part-Hawr | a 386 a 373 |
| No Data | |
| Other Asian | |
| Other Pacific Islander | 6 ∎ 5 ▶ |
| | ■ 86 ■ 46 ■ |
| | 3 2 |
| Vietnamese | ▲ 13 ▲ 14 ● |
| GRAND TOTAL | 1,991 1,934 |





Undergraduate Degrees, Graduate Degrees, & Certificates Awarded

| DEGREE | FALL-SUMMER | '16-'17 | '17-'18 | '18-'19 | '19-'20 | '20-'21 | '21-'22 |
|------------|-------------|---------|---------|---------|---------|---------|---------|
| BED | | 104 | 102 | 106 | 141 | 112 | 180 |
| BS | | 115 | 142 | 142 | 114 | 104 | 112 |
| UNDERGRAD | UATE TOTAL | 219 | 244 | 248 | 255 | 216 | 292 |
| MEd | | 108 | 148 | 146 | 193 | 194 | 103 |
| MEdT | | 39 | 43 | 38 | 56 | 38 | 31 |
| MS | | 35 | 25 | 23 | 24 | 26 | 25 |
| PCERT | | 49 | 62 | 84 | 53 | 54 | 70 |
| PhD | | 26 | 17 | 20 | 24 | 19 | 24 |
| EdD | | 25 | 2 | 0 | 15 | 5 | - |
| GRADUATE T | OTAL | 282 | 297 | 311 | 365 | 336 | 253 |

3

Teacher Candidates Recommended for Initial Licensure

| • | • | | • | • |
|---|---|---|---|----|
| ſ | 0 | 0 | T | |
| • | | | | |
| • | - | | 6 | |
| • | • | • | X | r. |
| • | • | • | | |

| Teacher Candidates Recommended for Initial Licensure | | | | | | • |
|---|--------|------|---------|---|-----|---|
| Teacher Candidat for Initial Licensu FALL-SUMM Early Childhood & Early Childhood SPED - B Elementary - B | ER '20 | -'21 | '21-'22 | | 474 | • |
| Early Childhood & Early Childhood SPED - B | Ed | 1 | 31 | • | | |
| Elementary - B | Ed 4 | 6 | 41 | | | |
| Elementary Education & Early Childhood - B | Ed 1 | 2 | 9 | | | |
| Exceptional Students & Elementary Ed - B | Ed 1 | 0 | 16 | | | |
| Multilingual Learning & Elementary Education - B | Ed 1 | 5 | 18 | | | |
| Secondary - B | Ed 2 | 0 | 24 | | | |
| Kinesiology & Rehabilitation Science - | BS : | 3 | 5 | | | |
| Elementary Education - PBC | TE | - | 1 | | | |
| Secondary Education - PBC | TE | - | 28 | • | | |
| Special Education - PBSP | ED 5 | 4 | 41 | | | |
| Elementary - ME | dT 1 | 5 | 10 | | | |
| Elem. Education & Hawaiian Language Immersion - ME | dT | - | 1 | | | |
| Secondary - ME | dT 2 | 3 | 20 | | | |
| Secondary/Special Education (dual major) - ME | dT | 7 | - | - | | |
| тот | AL 19 | 99 | 245 | 7 | | |

| 2021–22 | Students Pursuing Teacher Lie TOTAL NUMBER '21 562 '22 443 | e* | | | |
|--------------|---|------------|---|-----|--|
| Fall 2 | | '21 | | '22 | |
| ГЦ | Early Childhood & Early Childhood SPED - BEd | 44 | Y | 29 | · · · · · · · · · · · · · · · · · · · |
| | Elementary - BEd | 116 | | 81 | · · · · |
| | Elementary Education & Early Childhood - BEd | 30 | | 23 | |
| | Exceptional Students & Elementary Ed - BEd | 49 | | 38 | |
| | Hawaiian Language Immersion -BEd | 5 | | 3 | •••••••••••••••••••••••••••••••••••••• |
| | Multilingual Learning & Elementary Education - BEd - | 40 | | 24 | <u> </u> |
| | Secondary - BEd | 62 | | 44 | |
| | Special Education - BEd | - | | 13 | · · · · · |
| | Kinesiology & Rehabilitation Science - BS | 15 | | 11 | <u> </u> |
| - | Elementary - PBCTE | 1 | | 13 | |
| Student Data | Secondary - PBCTE | 39 | | 26 | · · · · · · · · · · · · · · · · · |
| ident | Special Education - PBSPED | 67 | | 37 | · · · · · · |
| Stu | Early Childhood Education - MEd | 8 | | 7 | |
| 4 | Elementary - MEdT | 26 | | 21 | |
| 4 | Secondary - MEdT | _ 0 | | 73 | |
| | | 00 | | 15 | • • • • • • • • • • |

 \star Total enrollment does not include freshmen and sophomores

Master's Students

TOTAL NUMBER '21| 636 '22| 633

| FALL- Curriculum Studi | SUMMER | '20-'21 | '21-'23 |
|-----------------------------------|-----------|---------|---------|
| Curriculum Studi | es - MEd | 160 | 205 |
| Early Childhood Education | on - MEd | 34 | 30 |
| Educational Administration | on - MEd | 68 | 69 |
| Educational Foundation | ns - MEd | 39 | 30 |
| Educational Psycholog | gy - MEd | 26 | 25 |
| Learning Design & Technolog | gy - MEd | 45 | 35 |
| Special Education | on - MEd | 94 | 82 |
| Master of Educ in Teaching | g - MEdT | 97 | 92 |
| Athletic Train | ning - MS | 23 | 17 |
| Kinesiology & Rehabilitation Scie | ence - MS | 50 | 48 |
| | TOTAL | 636 | 633 |

um 2022

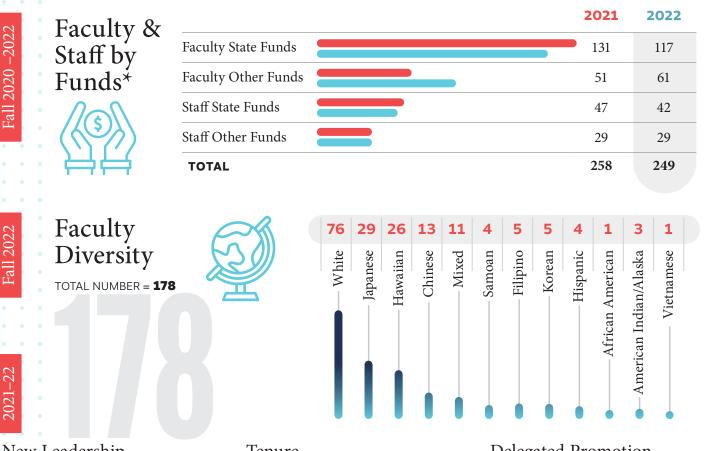
Sum 2022

Doctoral Students

TOTAL NUMBER '21| 289 '22| 297

| 000 | FALL-SUMMER | '20-21 | '21-'22 |
|-----------|--|--------|---------|
| Eall 2020 | Curriculum Studies - PhD | 59 | 63 |
| | Educational Administration - PhD | 37 | 33 |
| | Educational Foundations - PhD | 16 | 17 |
| | Educational Psychology - PhD | 22 | 26 |
| | Exceptionalities - PhD | 21 | 19 |
| | Global and International Education - PhD | 12 | 15 |
| | Kinesiology & Rehabilitation Science - PhD | 11 | 12 |
| | Policy Studies - PhD | 4 | 5 |
| | Learning Design & Technology - PhD | 68 | 76 |
| | Professional Educational Practice - EdD | 39 | 31 |
| | TOTAL | 289 | 297 |
| | | | |





New Leadership

Kirsten Mawyer Director, Institute for Teacher Education (Secondary)

Alexander Means Chair, Educational Foundations Kiriko Takahashi Director, Center on Disability Studies Jenny Wells Chair, Special Education

New Hires

Shin Ae Han Assistant Professor, *Institute for Teacher Education (Elementary)*

Walter Kahumoku Associate Professor, Educational Administration

Kay Alohilani Okamura Assistant Professor, Institute for Teacher Education (Secondary)

Shawna Ortogero Assistant Professor, *Special Education*

Allison Tsuchida Assistant Professor, Kinesiology & Rehabilitation Science

Tenure & Promotion

Christopher Lucas Associate Professor, *Educational Administration*

Charmaine Mangram Associate Professor, Institute for Teacher Education (Secondary)

Vail Matsumoto Associate Professor, *Institute for Teacher Education (MEdT)*

Jennifer Ninci Associate Professor, *Special Education*

Yukiya Oba Associate Professor, Kinesiology & Rehabilitation Science

Nicole Reyes Associate Professor, *Educational Administration*

Monica Smith Associate Professor, *Institute for Teacher Education (Elementary)*

Paulette TamashiroAssociate Professor,Kinesiology & Rehabilitation Science

Tenure

Jessica Miranda Assistant Specialist, Dean's Office Joanna Philippoff Assistant Specialist, Curriculum Research & Development Group

Promotion

Baoyan Cheng Professor, Educational Foundations Ariana Eichelberger Specialist, Technology &

Distance Programs **Charlotte Frambaugh-Kritzer** Professor, Institute for Teacher Education (Secondary) **Lori Fulton** Professor, Institute for Teacher Education (Elementary)

Stephanie Furuta Specialist, *Institute for Teacher Education (MEdT)* **Grace Lin** Professor, *Learning Design*

and Technology Jessica Miranda Associate Specialist,

Dean's Office

Seungoh Paek Professor, Learning Design and Technology

Alethea Serna Professor, *Institute for Teacher Education (Elementary)*

Jamie Simpson Steele Professor, Institute for Teacher Education (Elementary)

Naomi Rombaoa Tanaka Associate Specialist, Center on Disability Studies

Lisa Uyehara Associate Specialist, *Center on Disability Studies*

Linda Venenciano Professor, *Curriculum Research & Development Group*

Delegated Promotion

Marija Čolić Assistant Professor, Special Education Cynthia Farley Assistant Professor, Special Education

Stacy George Assistant Professor, Institute for Teacher Education (Elementary)

Rumi Heine Instructor, Special Education

Alyssa Kapaona Junior Specialist, *Office of Student Academic Services*

Jaime Kent Assistant Professor, *Institute for Teacher Education (MEdT)*

Yoko Kitami Assistant Specialist, Center on Disability Studies

Theresa Lock Instructor, *Institute for Teacher Education (Elementary)*

Patricia Massoth Instructor, *Institute for Teacher Education (MEdT)*

Retirees

Barbara Dougherty Specialist & Director, Curriculum Research & Development Group Catherine (Betsy) Fulford Professor, Learning Design and Technology Curtis Ho Professor, Learning Design and Technology Marie Iding Chair, Educational Psychology Amelia Jenkins Professor & Associate Dean, Dean's Office Richard Johnson Professor, Curriculum Studies Elaine Mezurashi Secretary, Institute for Teacher Education (Secondary) Mary Jo Noonan Professor & Chair, Special Education Stacey Roberts Associate Professor, Educational Administration Patricia Sheehey Professor, Special Education Lorraine (Lori) Ward Managing Editor, Curriculum Research & Development Group

Betty Lou Williams Professor, Curriculum Studies

*Full-time equilvalents

| Programs for Initial Teaching Licensure | | | |
|--|---------------------|--|---|
| The College of Education offers the Bachelor of Education (BEd), Bachelor of Science (BS), Post-Baccalaureate Certificate (PBCSE, PBSPED), and Master of Education in Teaching (MEdT), leading to initial teacher licensure. | BACHELOR'S LEVEL | POST- BACCALAUREATE OR MASTER'S LEVEL | |
| Institute for Teacher Education (ITE) | • • | • • • • • | • • • • |
| Master of Education in Early Childhood Education (MEd in ECE) (PK-K) | | MEd | • • • • |
| Institute for Teacher Education (ITE) | • • | • • • • • | • • • • |
| Bachelor of Education in Elementary Education (ITE Elementary) | BEd | | |
| Elementary Education (K-6)* Dual Preparation in Elementary (K-6) and Early Childhood Education (PK-3) Dual Preparation in Elementary (K-6) and Special Education (K-6) (ITE/SPED) Dual Preparation in Early Childhood Education (PK-3) and Early Childhood Special Education (PK-3)* (ITE/SPED) | • • • • • • | | • • • • • • • • • • • • • • • • • • |
| Dual Preparation in Elementary (K-6) and Multilingual Learning/TESOL (K-6) Dual Preparation in Elementary & Hawaiian Language Immersion (K-6) (2021) | • • | • • • • • • | • • • • |
| Bachelor of Education in Secondary Education (ITE Secondary) | BEd | | • • • • |
| English Language Arts (6-12), Mathematics (6-12), Music (K-12), Science (6-12), Social Studies (6-12), World Languages (6-12) | • • | • • • • • | • • • • |
| Post-baccalaureate Certificate in Secondary Education (ITE)* | | РВСТЕ | • • • • |
| Post-baccalaureate Certificate in Elementary Education (K-6) Secondary: Art (6-12), Dance (6-12), English Language Arts (6-12), English Language Learners/Multilingual (6-12), Health and Physical Education (6-12), Mathematics (6-12), Music (K-12), Science (6-12), Social Studies (6-12), World Languages (6-12), including Hawaiian Language (6-12) | • • • • • • | | · · · · · |
| Master of Education in Teaching (ITE MEdT) | | MEdT | • • • • |
| Elementary Education (K-6)*; Secondary Education (6-12)*: English, Mathematics, Science, Social Studies; Hawaiian Language Immersion Education (K-12), Hawaiian Language (6-12); Secondary and Special Education (6-12)* (ITE/SPED) | 0 0 0 0 | | • • • • |
| Kinesiology and Rehabilitation Science (KRS) | ••• | • • • • • | • • • • |
| Bachelor of Science in Kinesiology and Rehabilitation Science (KRS) Physical Education (K-6, 6–12, K–12) | BS | | |
| Post-baccalaureate Certificate in Secondary Education (ITE/KRS) Physical Education (K-6, 6-12, K-12) | | РВСТЕ | |
| Special Education (SPED) | | | ta |
| Bachelor of Education in Special Education (SPED) Dual Preparation in Elementary Education (K-6) & Special Education (K-6) Dual Preparation in Early Childhood Education (PK-3) and Early Childhood Special Education | BEd | | Department and Program Data |
| Bachelor of Education in Special Education (SPED)* Mild Moderate Secondary (6-12) Severe Disabilities/Autism (PK-3, K-6, 6-12) | BEd | | rtment and |
| Post-baccalaureate Certificate in Special Education* (SPED) Mild/Moderate (PK-3, K-6, 6-12), Severe/Autism (PK-3, K-6, 6-12) | | PBSPED | Depa |
| Master of Education in Teaching (ITE/SPED) Secondary (6-12) and Special Education (6-12)* | | MEdT | 7 |
| *Available statewide through distance education (please contact programs) | | | |

Non-licensure and Advanced Programs

The College of Education offers the Bachelor of Science (BS), Master of Education (MEd), Master of Education in Teaching (MEdT), Master of Science (MS), Doctor of Philosophy (PhD), Doctor of Education (EdD), Graduate and College-endorsed Certificates, Minor in Education, and programs to add a field to an existing Hawai'i teaching license.

Minor in Education

Minor in Elementary or Secondary Education, with option for HIDOE Substitute Teaching Certification

Bachelor of Science (BS)

Kinesiology and Rehabilitation Science (KRS), Health and Exercise Science

Master of Education (MEd)

Curriculum Studies (EDCS)

PK-3; Middle (& Secondary) Level*; K-12: Art Education, Aloha Äina Education & Leadership, National Board Certification Teacher Leader, Interdisciplinary Education, Language Arts/Literacy, Literacy Specialist*, Mathematics Education, Multicultural Education, Social Studies Education, PACMED, Place-Based & Sustainability Education, Progressive Philosophy & Pedagogy, STEMS2*

Early Childhood Education (EDCS) Pre K- K or Pre K- 3

Educational Administration (EDEA) K-12 Administration*, Higher Education Administration

Educational Foundations (EDEF) Educational Foundations, Educational Leadership in the Pacific Region, Private School Leadership, Teacher Leader, Global Perspectives in Educational Policy and Practice*

Educational Psychology (EDEP) Educational Psychology; Measurement, Statistics, and Evaluation

Learning Design and Technology* (LTEC)

Special Education* (SPED) Interdisciplinary, Literacy Specialist, Applied Behavior Analysis

Teaching (MEdT) Non-licensure track

Master of Science (MS)

Kinesiology and Rehabilitation Science (KRS) Physical Activity, Adapted Physical Activity, Rehabilitation Counseling*

Athletic Training (KRS) Athletic Training (Professional)

Doctor of Philosophy (PhD)

Education

Curriculum and Instruction (EDCS), Educational Administration (EDEA), Educational Foundations (EDEF), Educational Policy (EDEA/EDEF), Exceptionalities (SPED), Global and International Education (EDEF) and Kinesiology (KRS)

Educational Psychology (EDEP)

Learning Design and Technology (LTEC)

Doctor of Education (EdD)

Professional Educational Practice (College-wide)

Certificate Programs

Graduate Certificates:

Disability Studies (CDS Center on Disability Studies) Ethnomathematics* (EDCS) Literacy Leader: Literacy Specialist* (EDCS/SPED) Teacher Leader* (EDCS/EDEF) COLT Online Learning and Teaching* (LTEC) Teach Tech Learning Design & Tech. for Teachers* (LTEC) Sustainability & Resilience Education (EDCS) Multilingual Multicultural Professional Practice (EDCS)

College-endorsed Certificates:

P4C Philosophy for Children (ITE) Measurement and Statistics (EDEP) Program Evaluation (EDEP)

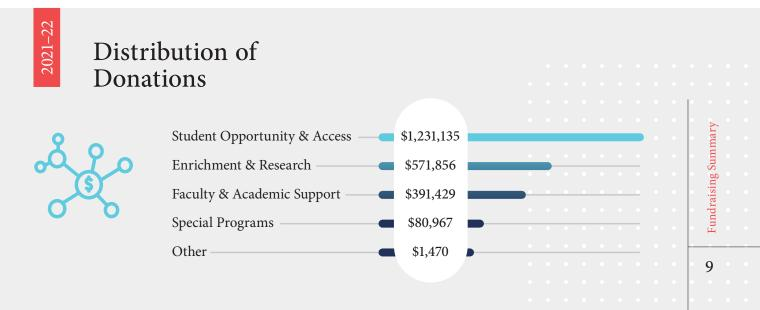
Approved Course Sequence: BCBA Certificate Preparation (SPED)

Add a Field Programs (Add to existing Hawai'i teaching license within MEd)

Ethnomathematics (K-12) Literacy Specialist* (EDCS/SPED) Teacher Leader (EDCS/EDEF) MEd Early Childhood Education* (birth to 5) MEd in Curriculum Studies* (PK-3)

| RANGE | DONORS | DONATIONS |
|---------------------|---|--|
| \$100,000-\$999,999 | 8 | \$1,612,941 |
| \$10,000-\$99,999 | 12 | \$463,906 |
| \$1-\$9,999 | 1,041 | \$200,010 |
| TOTAL | 1,061 | \$2,276,857 |
| | | |
| | \$100,000-\$999,999 \$10,000-\$99,999 \$1-\$9,999 | \$100,000-\$999,999 8 \$10,000-\$99,999 12 \$1-\$9,999 1,041 |

| Donation | | Other/Individuals | 166 | \$619,680 |
|---------------|-----|-------------------|---------|-------------|
| Sources | | Alumni | 810 • • | \$605,566 |
| TOTAL AWARDED | | Foundations | 9 | \$572,058 |
| | | Corporations | 8 | \$466,675 |
| \$2,276,857 | • | Faculty & Staff | 32 | \$10,085 |
| 10 | | Parents | 36 | \$2,793 |
| | IUU | TOTAL | 1,061 | \$2,276,857 |






Earned Endowment* Income

=*Current value of endowment portfolio = **\$16,849,148**

DOLLARS (THOUSANDS)



2016-2022

Scholarship Dollars Awarded

Average amount awarded = **\$1,887**

| | STUDENTS AWARDED | DOLLARS (THOUSANDS) |
|-----------|---------------------|------------------------|
| 2021–2022 | 266 | \$412,329 |
| 2020-2021 | 228 | \$396,093 — |
| 2019–2020 | 217 | \$409,512 |
| | 192 | \$307,132 |
| | 163 | \$274,876 |
| 2016–2017 | 177 | \$282,580 |



Grants and Contracts

Total funding for COE for July 1, 2021 to June 30, 2022 = **\$29,335,010**



